

Product Catalog

Automotive ICs (Memory ICs, Magnetic sensor ICs, Amplifiers, Timer ICs)

2025



ABLIC Inc.

Table of Contents

Features	Series Name	Page
Product Lineup		
Automotive Serial EEPROMs (SPI, I ² C, Microwire)		II
Automotive Magnetic sensor ICs (Hall effect ICs)		П
Automotive Real-time Clock (RTC)		III
Automotive Convenience Timer		III
Automotive Operational Amplifiers		III
Automotive Serial EEPROMs (SPI, I ² C, Microwire)		•
125°C Operation SPI Serial EEPROM for Automotive	S-25A010A/020A/040A (1K/2K/4K-bit)	1
125°C Operation SPI Serial EEPROM for Automotive	S-25A080A/160A/320A, S-25A080B/160B/320B (8K/16K/32K-bit)	2
125°C Operation SPI Serial EEPROM for Automotive	S-25A640A, S-25A640B (64K-bit)	3
125°C Operation SPI Serial EEPROM for Automotive	S-25A128B	4
125°C Operation SPI Serial EEPROM for Automotive	S-25A256B	5
105°C Operation SPI Serial EEPROM for Automotive	S-25C010A/020A/040A H Series (1K/2K/4K-bit)	6
105°C Operation SPI Serial EEPROM for Automotive	S-25C080A H Series (8K-bit)	7
105°C Operation SPI Serial EEPROM for Automotive	S-25C160A H Series (16K-bit)	8
105°C Operation SPI Serial EEPROM for Automotive	S-25C320A/640A H Series (32K/64K-bit)	9
105°C Operation SPI Serial EEPROM for Automotive 105°C Operation 2-wire Serial EEPROM for Automotive	S-25C128A H Series (128K-bit) S-24CS01A/02A/04A H Series (1K/2K/8K-bit)	10 11
105°C Operation 2-wire Serial EEPROM for Automotive	S-24C08C H Series (8K-bit)	12
105°C Operation 2-wire Serial EEPROM for Automotive	S-24C06C H Series (6K-bit)	13
105°C Operation 2-wire Serial EEPROM for Automotive	S-24C10C11 Series (10K-bit) S-24C32C/64C H Series (32K/64K-bit)	14
105°C Operation 2-wire Serial EEPROM for Automotive	S-24C128C H Series (128K-bit)	15
For Automotive 150°C Operation 3-Wire Serial EEPROM	S-93S46A/56A/66A	16
Automotive 125°C Operation 3-wire Serial EEPROM	S-93A46B/56B/66B/76B/86B	17
Automotive 105°C Operation 3-wire Serial EEPROM	S-93C46C/56C/66C/76C/86C H Series	18
Automotive Magnetic sensor ICs (Hall effect ICs)	0 000 100/000/000/100/000 11 00/100	10
Automotive, 150°C Operation, High-Withstand Voltage,	0.5577.0.0	4.0
High-Speed, Zero Crossing Latch Hall Effect IC	S-57TZ S Series	19
Automotive, 150°C Operation, High-Withstand Voltage, High-Speed, Bipolar Hall Effect Latch IC	S-57RB S Series	20
For Automotive 150°C Operation High-Withstand Voltage High-Speed Bipolar Hall Effect Latch IC	S-57P1 S Series	21
For Automotive 125°C Operation High-Withstand Voltage High-Speed Bipolar Hall Effect Latch IC	S-57K1 A Series	22
Automotive, 150°C Operation, High-Withstand Voltage, High-Speed, Unipolar Detection Type Hall Effect Switch IC	S-57GS/GN S Series	23
Automotive 150°C Operation, High-Withstand Voltage, High-Speed, Omnipolar Detection Type Hall Effect Switch IC	S-57GD S Series	24
For Automotive 125°C Operation High-Withstand Voltage High-Speed Unipolar Detection Type Hall Effect Switch IC	S-57A1 A Series	25
Automotive Real-time Clock (RTC)		
For Automotive 105°C Operation 3-wire Real-time Clock	S-35190A H Series	26
For Automotive 105°C 2-wire Real-time Clock	S-35390A H Series	27
Automotive Convenience Timer	0 000007411 000100	
Convenience Timer, Automotive, 125°C Operation, 2-wire Timer	S-35710 A Series	28
Convenience Timer, Automotive, 125°C Operation, 2-Wire Timer with Built-in Quartz Crystal	S-35710M A Series	29
Convenience Timer, Automotive, 125°C Operation, Timer with Interrupt Time Setting Pin	S-35720 A Series	30
Convenience Timer, Automotive, 125°C Operation, Clock Pulse Output, Timer with Frequency Setting Pin	S-35730 A Series	31
Convenience Timer, Automotive, 125°C Operation, 2-wire Interval	S-35740 A Series	32
Timer Convenience Timer, Automotive, 125°C Operation, 2-wire Counter	S-35770 A Series	33
Automotive Operational Amplifiers	O-00110 A Octios	_ 33
Automotive Operational Amplifiers Automotive, 125°C Operation, Low Input Offset Voltage CMOS Operational Amplifier	S-19630A	34
Automotive, 105°C Operation, Low Input Offset Voltage CMOS		
Operational Amplifier	S-19611A	35
Automotive, 125°C Operation, CMOS Operational Amplifier	S-19610A	36
Packages		
Package List		37

Series Name	Interface	Density [bit]	Operating voltage min. [V]	Operating voltage max. [V]	Clock frequency max. [MHz]	Write time max. [ms]	Endurance (85°C)		Operation temp. min. [°C]	Operation temp. max. [°C]		Page
S-25A010A/020A/040A	SPI bus	1 K, 2 K, 4 K	2.50	5.50	6.50	4.0	1 million	50	-40	125	8-pin SOP, 8-pin TSSOP, TMSOP-8	1
S-25A080A/160A/320A, S-25A080B/160B/320B	SPI bus	8 K, 16K, 32K	2.50	5.50	6.50	4.0, 5.0	0.7 million, 1 million	50	-40	125	8-pin SOP, 8-pin TSSOP, TMSOP-8	2
S-25A640A/640B	SPI bus	64K	2.50	5.50	5.00, 6.50	4.0, 5.0	0.7 million, 1 million	50	-40	125	8-pin SOP, 8-pin TSSOP, TMSOP-8	3
S-25A128B	SPI bus	128K	2.50	5.50	6.50	5.0	0.7 million	50	-40	125	8-pin SOP, 8-pin TSSOP	4
S-25A256B	SPI bus	256K	2.50	5.50	5.00	5.0	0.7 million	50	-40	125	8-pin SOP	5
S-25C010A/020A/040A H	SPI bus	1 K, 2 K, 4 K	2.50	5.50	6.50	4.0	1 million	50	-40	105	8-pin SOP, 8-pin TSSOP, TMSOP-8	6
S-25C080A0H	SPI bus	8 K	2.50	5.50	6.50	4.0	1 million	50	-40	105	8-pin SOP, 8-pin TSSOP	7
S-25C160A0H	SPI bus	16K	2.50	5.50	5.00	5.0	0.3 million	25	-40	105	8-pin SOP, 8-pin TSSOP, TMSOP-8	8
S-25C320A/640A H	SPI bus	32K, 64K	2.50	5.50	5.00	5.0	0.3 million	25	-40	105	8-pin SOP, 8-pin TSSOP, TMSOP-8	9
S-25C128A0H	SPI bus	128K	2.50	5.50	5.00	5.0	0.3 million	25	-40	105	8-pin SOP, 8-pin TSSOP	10
S-24CS01A/02A/04A H	2-wire (I ² C)	1 K, 2 K, 4 K	2.55	5.50	0.35	10.0	1 million	20	-40	105	8-pin SOP, 8-pin TSSOP, TMSOP-8	11
S-24C08CH	2-wire (I2C)	8 K	2.50	5.50	0.40	5.0	0.3 million	25	-40	105	8-pin SOP, 8-pin TSSOP, TMSOP-8	12
S-24C16CH	2-wire (I2C)	16K	2.50	5.50	0.40	5.0	0.3 million	25	-40	105	8-pin SOP, 8-pin TSSOP, TMSOP-8	13
S-24C32C/64C H	2-wire (I2C)	32K, 64K	2.50	5.50	0.40	5.0	0.3 million	25	-40	105	8-pin SOP, 8-pin TSSOP, TMSOP-8	14
S-24C128CH	2-wire (I2C)	128K	2.50	5.50	0.40	5.0	0.3 million	25	-40	105	8-pin SOP, 8-pin TSSOP	15
S-93S46A/56A/66A	3-wire (Microwire)	1 K, 2 K, 4 K	4.00	5.50	1.00	10.0	1 million	20	-40	150	8-pin SOP	16
S-93A46B/56B/66B/76B/86B	3-wire (Microwire)	1 K, 2 K, 4 K, 8 K, 16K	2.50	5.50	2.00	4.0	1 million	50	-40	125	8-pin SOP, 8-pin TSSOP, TMSOP-8, HSNT-8(2030)	17
S-93C46C/56C/66C/76C/86C H	3-wire (Microwire)	1 K, 2 K, 4 K, 8 K, 16K	1.60	5.50	2.00	4.0	1 million	50	-40	105	8-pin SOP, 8-pin TSSOP, TMSOP-8, HSNT-8(2030)	18

Automotive Magnetic Sensor ICs (Hall effect ICs)

Automotive Magnetic sensor ICs (Hall effect ICs) on ablic.com

Series Name	Pole detection	Output delay time typ. [µs]	Chopping frequency typ. [kHz]	Supply voltage min. [V]	Supply voltage max. [V]	Magnetic sensitivity BOP typ. ±[mT]	Operation temp. min. [°C]	Operation temp. max. [°C]	Package	Page
S-57TZ S	Zero Crossing Latch	8	500	2.7	26.0	-	-40	150	TSOT-23-3S, HSNT-6(2025)	19
S-57RB S	Bipolar	8	500	2.7	26.0	0.5, 2.2, 3.0, 6.0, 10.0	-40	150	TSOT-23-3S, HSNT-6(2025)	20
S-57P1 S	Bipolar	8	500	2.7	26.0	0.5, 1.5, 2.2, 3.0	-40	150	SOT-23-3S	21
S-57K1 A	Bipolar	8	500	3.5	26.0	3.0, 6.0	-40	125	SOT-23-3	22
S-57GS/GN S	S pole, N pole	8	500	2.7	26.0	3.0, 6.0, 10.0, 15.0	-40	150	TSOT-23-3S, HSNT-6(2025)	23
S-57GD S	Omnipolar	16	500	2.7	26.0	3.0, 6.0, 10.0, 15.0	-40	150	TSOT-23-3S, HSNT-6(2025)	24
S-57A1 A	S pole, N pole	16	250	3.5	26.0	3.0, 6.0	-40	125	SOT-23-3	25

Automotive Real-time Clock (RTC)

Automotive Real-time Clock (RTC) on ablic.com

Series Name	Features	Interface	Current consumption (3.0V, 25°C) [µA]	Operation voltage min. [V]	Operation voltage max. [V]	Operation temp. min. [°C]	Operation temp. max. [°C]	Package	Page
S-35190A H	Clock correction, free user register	3-wire	0.25	1.3	5.5	-40	105	8-Pin SOP, 8-Pin TSSOP	26
S-35390A H	Clock correction, free user register	2-wire	0.25	1.3	5.5	-40	105	8-Pin SOP, 8-Pin TSSOP	27

Automotive Convenience Timer

Automotive Convenience Timer on ablic.com

Series Name	e Features	Quartz Crystal	Current consumption typ. [µA]	Operating voltage min. [V]	Operating voltage max. [V]	Operation temp. min. [°C]	Operation temp. max. [°C]	Package	Page
S-35710 A	2-wire (I ² C-bus)	External	0.20	1.8	5.5	-40	125	TMSOP-8	28
S-35710M A	Built-in Quartz Crystal, 2-wire (I ² C-bus)	Built-in	0.25	1.8	5.5	-40	125	HSOP-8Q	29
S-35720 A	With interrupt time setting pin	External	0.20	1.8	5.5	-40	125	TMSOP-8	30
S-35730 A	Clock pulse output with frequency setting pin	External	0.70	1.8	5.5	-40	125	TMSOP-8	31
S-35740 A	2-wire (I ² C-bus) interval timer	External	0.20	1.8	5.5	-40	125	TMSOP-8	32
S-35770 A	2-wire (I ² C-bus) counter	-	0.01	1.5	5.5	-40	125	TMSOP-8	33

Automotive Operational Amplifiers

Automotive Operational Amplifiers on ablic.com

Series Name	Features	Number of circuits	Input Rail-to- Rail	Operating voltage min. [V]	voltage	Current consumption (per circuit) [µA]	Input offset voltage max. [mV] (All temp.)	Input offset voltage drift [µV/°C]	Gain bandwidth product [kHz]	Slew rate [V/µs]	Operation temp. min. [°C]	temp.	Package	Page
	High-withstand voltage, High-accuracy, Zero-drift amplifier, Rail-to-Rail	2 circuits	Yes	4.00	36.00	250	0.05	0.025	1200	0.45	-40	125	TMSOP-8	34
S-19611A	Low voltage operation, Zero-drift amplifier, Rail-to-Rail	2 circuits	Yes	2.65	5.50	200	0.10	0.100	320	0.22	-40	105	TMSOP-8	35
S-19610A		2 circuits	-	2.70	5.50	1000	6.00	3.000	3000	2.00	-40	125	TMSOP-8	36

S-25A010A/020A/040A

FOR AUTOMOTIVE 125°C OPERATION SPI SERIAL E²PROM

This IC is a SPI serial E²PROM which operates under the high temperature, at high speed, with the wide range operation for automotive components. This IC has the capacity of 1 K-bit, 2 K-bit, 4 K-bit and the organization of 128 words × 8-bit, 256 words × 8-bit, 512 words × 8-bit. Page write and Sequential read are available.

Before using the product in automobile control unit or medical equipment, contact to ABLIC Inc. is indispensable.

■ Features ■ Packages

· Operating voltage range

Read: 2.5 V to 5.5 V Write: 2.5 V to 5.5 V Operation frequency: 6.5 MHz max. · Write time: 4.0 ms max.

• SPI mode (0, 0) and (1, 1)

 Page write: 16 bytes / page

Seguential read

Software, Hardware Write protect: $(5.0 \times 6.0 \times t1.75 \text{ mm})$

Protect area: 25%, 50%, 100%

· Monitoring of a write memory state by the status register

Function to prevent malfunction by monitoring clock pulse

· Write protect function during the low power supply voltage

• CMOS schmitt input (CS, SCK, SI, WP, HOLD)

 Endurance^{*1}: 10^6 cycle / word^{*2} (Ta = +25°C)

 5×10^5 cycle / word² (Ta = +125°C)

· Data retention: 100 years (Ta = $+25^{\circ}$ C)

50 years (Ta = $+125^{\circ}$ C)

· Memory capacity

S-25A010A: 1 K-bit S-25A020A: 2 K-bit S-25A040A: 4 K-bit

 Initial delivery state: FFh, BP1 = 0, BP0 = 0Wafer level burn-in Burn-in specification: Operation temperature range: Ta = −40°C to +125°C

Lead-free (Sn 100%), halogen-free*3

AEC-Q100 qualified*4

*1. Refer to "■ Endurance" for details.

Remark Refer to "3. Product name list" in "■ Product Name Structure" for details of package and product.

- *2. For each address (Word: 8-bit)
- Refer to "■ Product Name Structure" for details.
- Contact our sales office for details.

• 8-Pin SOP (JEDEC)



8-Pin TSSOP



 $(3.0 \times 6.4 \times t1.1 \text{ mm})$

• TMSOP-8



 $(2.9 \times 4.0 \times t0.8 \text{ mm})$

S-25A080A/160A/320A, S-25A080B/160B/320B

FOR AUTOMOTIVE 125°C OPERATION SPI SERIAL E²PROM

This IC is a SPI serial E^2 PROM which operates under the high temperature, at high speed, with the wide range operation for automotive components. This IC has the capacity of 8 K-bit, 16 K-bit, 32 K-bit and the organization of 1024 words \times 8-bit, 2048 words \times 8-bit, 4096 words \times 8-bit. Page write and Sequential read are available.

Caution Before using the product in automobile control unit or medical equipment, contact to ABLIC Inc. is indispensable.

■ Features ■ Packages

Operating voltage range

Read: $2.5 \text{ V} \sim 5.5 \text{ V}$ Write: $2.5 \text{ V} \sim 5.5 \text{ V}$ • Operation frequency: 6.5 MHz max.

Write time

S-25A080A/160A/320A: 4.0 ms max. S-25A080B/160B/320B: 5.0 ms max.

• SPI mode (0, 0) and (1, 1)

Page write: 32 bytes / page

· Sequential read

Write protect: Software, Hardware
 Protect area: 25%, 50%, 100%

Monitoring of a write memory state by the status register

Function to prevent malfunction by monitoring clock pulse

· Write protect function during the low power supply voltage

• CMOS schmitt input (CS , SCK, SI, WP , HOLD)

Endurance^{*1}

S-25A080A/160A/320A: 10^6 cycle / word^{*2} (Ta = +25°C)

 5×10^5 cycle / word*2 (Ta = +125°C)

S-25A080B/160B/320B: $10^6 \text{ cycle / word}^{*2} \text{ (Ta = +25°C)}$

 3×10^5 cycle / word^{*2} (Ta = +125°C)

• Data retention: 100 years ($Ta = +25^{\circ}C$)

50 years (Ta = $+125^{\circ}$ C)

Memory capacity

S-25A080A, S-25A080B: 8 K-bit S-25A160A, S-25A160B: 16 K-bit S-25A320A, S-25A320B: 32 K-bit

Initial delivery state:
 FFh, SRWD = 0, BP1 = 0, BP0 = 0

Burn-in specification: Wafer level burn-in
 Operation temperature range: Ta = -40°C to +125°C

Lead-free (Sn 100%), halogen-free*3

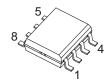
AEC-Q100 qualified*4

- *1. Refer to "■ Endurance" for details.
- *2. For each address (Word: 8-bit)
- *3. Refer to "■ Product Name Structure" for details.
- *4. Contact our sales office for details.

Remark Refer to "3. Product name list" in "■ Product Name Structure" for details of package and product.

i donagoo

• 8-Pin SOP (JEDEC)



 $(5.0 \times 6.0 \times t1.75 \text{ mm})$

• 8-Pin TSSOP



 $(3.0 \times 6.4 \times t1.1 \text{ mm})$

• TMSOP-8



 $(2.9 \times 4.0 \times t0.8 \text{ mm})$

S-25A640A, S-25A640B

FOR AUTOMOTIVE 125°C OPERATION SPI SERIAL E²PROM

This IC is a SPI serial E²PROM which operates under the high temperature, at high speed, with the wide range operation for automotive components. This IC has the capacity of 64 K-bit and the organization of 8192 words × 8-bit. Page write and Sequential read are available.

Before using the product in automobile control unit or medical equipment, contact to ABLIC Inc. is indispensable.

■ Features ■ Packages

· Operating voltage range

Read: 2.5 V ~ 5.5 V 2.5 V ~ 5.5 V Write:

Operation frequency

S-25A640A: 5.0 MHz max. 6.5 MHz max. S-25A640B:

• Write time

4.0 ms max. S-25A640A: S-25A640B: 5.0 ms max.

SPI mode (0, 0) and (1, 1)

 Page write: 32 bytes / page

· Sequential read

• Write protect: Software, Hardware Protect area: 25%, 50%, 100%

 Monitoring of a write memory state by the status register • Function to prevent malfunction by monitoring clock pulse

· Write protect function during the low power supply voltage

• CMOS schmitt input (CS , SCK, SI, WP , HOLD)

Endurance^{*1}

 10^6 cycle / word^{*2} (Ta = +25°C) S-25A640A:

 5×10^5 cycle / word*2 (Ta = +125°C)

 $10^6 \text{ cycle / word}^{*2} \text{ (Ta = +25°C)}$ S-25A640B:

 3×10^5 cycle / word*2 (Ta = +125°C)

100 years (Ta = $+25^{\circ}$ C) Data retention: 50 years (Ta = $+125^{\circ}$ C)

64 K-bit · Memory capacity:

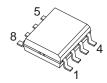
FFh, SRWD = 0, BP1 = 0, BP0 = 0Initial delivery state:

Wafer level burn-in Burn-in specification: Operation temperature range: Ta = −40°C to +125°C

Lead-free (Sn 100%), halogen-free*3

AEC-Q100 qualified*

• 8-Pin SOP (JEDEC)



 $(5.0 \times 6.0 \times t1.75 \text{ mm})$

• 8-Pin TSSOP



 $(3.0 \times 6.4 \times t1.1 \text{ mm})$

• TMSOP-8



 $(2.9 \times 4.0 \times t0.8 \text{ mm})$

- *1. Refer to "■ Endurance" for details.
- *2. For each address (Word: 8-bit)
- *3. Refer to "■ Product Name Structure" for details.
- Contact our sales office for details.

Remark Refer to "3. Product name list" in "■ Product Name Structure" for details of package and product.

S-25A128B

FOR AUTOMOTIVE 125°C OPERATION SPI SERIAL E²PROM

This IC is a SPI serial E^2 PROM which operates under the high temperature, at high speed, with the wide range operation for automotive components. This IC has the capacity of 128 K-bit and the organization of 16384 words \times 8-bit. Page write and Sequential read are available.

Caution Before using the product in automobile control unit or medical equipment, contact to ABLIC Inc. is indispensable.

■ Features ■ Packages

Operating voltage range

Read: $2.5 \text{ V} \sim 5.5 \text{ V}$ Write: $2.5 \text{ V} \sim 5.5 \text{ V}$ • Operation frequency: 6.5 MHz max.• Write time: 5.0 ms max.

• SPI mode (0, 0) and (1, 1)

• Page write: 64 bytes / page

Seguential read

• Write protect: Software, Hardware $(5.0 \times 6.0 \times t1.75 \text{ mm})$

Protect area: 25%, 50%, 100%

Monitoring of a write memory state by the status register

Function to prevent malfunction by monitoring clock pulse

· Write protect function during the low power supply voltage

• CMOS schmitt input (CS, SCK, SI, WP, HOLD)

• Endurance^{*1}: 10^6 cycle / word^{*2} (Ta = +25°C)

 3×10^5 cycle / word *2 (Ta = +125°C)

• Data retention: 100 years (Ta = +25°C)

50 years (Ta = $+125^{\circ}$ C)

Memory capacity: 128 K-bit

Initial delivery state:
 FFh, SRWD = 0, BP1 = 0, BP0 = 0

Burn-in specifications: Wafer level burn-in
 Operation temperature range: Ta = -40°C to +125°C

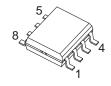
Lead-free (Sn 100%), halogen-free*3

AEC-Q100 qualified*4

- *1. Refer to "■ Endurance" for details.
- *2. For each address (Word: 8-bit)
- *3. Refer to "■ Product Name Structure" for details.
- *4. Contact our sales office for details.

Remark Refer to "3. Product name list" in "■ Product Name Structure" for details of package and product.

• 8-Pin SOP (JEDEC)



8-Pin TSSOP



 $(3.0\times6.4\times t1.1\text{ mm})$

S-25A256B

FOR AUTOMOTIVE 125°C OPERATION SPI SERIAL E²PROM

This IC is a SPI serial E^2 PROM which operates under the high temperature, at high speed, with the wide range operation for automotive components. This IC has the capacity of 256 K-bit and the organization of 32768 words \times 8-bit. Page write and Sequential read are available.

Caution Before using the product in automobile control unit or medical equipment, contact to ABLIC Inc. is indispensable.

■ Features ■ Package

Operating voltage range

Read: $2.5 \text{ V} \sim 5.5 \text{ V}$ Write: $2.5 \text{ V} \sim 5.5 \text{ V}$ • Operation frequency: 5.0 MHz max.• Write time: 5.0 ms max.

• SPI mode (0, 0) and (1, 1)

Page write: 64 bytes / page

Seguential read

• Write protect: Software, Hardware $(5.0 \times 6.0 \times t1.75 \text{ mm})$

Protect area: 25%, 50%, 100%

Monitoring of a write memory state by the status register

Function to prevent malfunction by monitoring clock pulse

· Write protect function during the low power supply voltage

• CMOS schmitt input (CS, SCK, SI, WP, HOLD)

• Endurance^{*1}: 10^6 cycle / word ^{*2} (Ta = +25°C)

 3×10^5 cycle / word *2 (Ta = +125°C)

• Data retention: 100 years (Ta = +25°C)

50 years (Ta = $+125^{\circ}$ C)

Memory capacity: 256 K-bit

• Initial delivery state: FFh, SRWD = 0, BP1 = 0, BP0 = 0

Burn-in specifications: Wafer level burn-in
 Operation temperature range: Ta = -40°C to +125°C

Lead-free (Sn 100%), halogen-free*3

AEC-Q100 qualified*4

- *1. Refer to "■ Endurance" for details.
- *2. For each address (Word: 8-bit)
- *3. Refer to "■ Product Name Structure" for details.
- *4. Contact our sales office for details.

Remark Refer to "3. Product name list" in "■ Product Name Structure" for details of package and product.

• 8-Pin SOP (JEDEC)

S-25C010A/020A/040A H Series

105°C OPERATION SPI SERIAL E²PROM FOR AUTOMOTIVE

The S-25C010A/020A/040A H series devices are high-temperature operation SPI serial E^2 PROMs for automotive components. The S-25C010A/020A/040A H series has the capacity of 1 K-bit, 2 K-bit, and 4 K-bit, and the organization is 128 words \times 8-bit, 256 words \times 8- bit, and 512 words \times 8-bit, respectively.

Page write and sequential read are available.

Caution Before using the product in automobile control unit or medical equipment, contact to ABLIC Inc. is indispensable.

■ Features

Operating voltage range:
 Read 2.5 V to 5.5 V

Write 2.5 V to 5.5 V

• Operation frequency: 6.5 MHz (4.5 V to 5.5 V)

• Write time: 4.0 ms max.

• SPI mode (0, 0) and (1, 1)

Page write: 16 bytes / page

· Sequential read

• Monitors write to the memory by a status register

Write protect: Software, Hardware Protect area: 25%, 50%, 100%
 Function to prevent malfunction by monitoring clock pulse

Write protect function during the low power supply voltage

• CMOS schmitt input (CS , SCK, SI, WP , HOLD)

• Endurance: 10^6 cycles/word^{*1} (Ta = +85°C)

 8×10^5 cycles/word^{*1} (Ta = +105°C)

• Data retention: 100 years (Ta = +25°C)

50 years (Ta = +105°C)

• Memory capacitance: S-25C010A 1 K-bit

S-25C020A 2 K-bit S-25C040A 4 K-bit

Initial delivery state:
 Operation temperature range:
 FFh, BP1 = 0, BP0 = 0
 Ta = -40°C to +105°C

• Lead-free (Sn 100%), halogen-free

AEC-Q100 qualified*2

*1. For each address (Word: 8-bit)

*2. Contact our sales office for details.

- 8-Pin SOP (JEDEC)
- 8-Pin TSSOP
- TMSOP-8

S-25C080A H Series

105°C OPERATION SPI SERIAL E²PROM FOR AUTOMOTIVE

The S-25C080A H series devices are high-temperature operation SPI serial E²PROMs for automotive components.

The S-25C080A H series has the capacity of 8 K-bit and the organization is 1024 words \times 8-bit. Page write and sequential read are available.

Caution Before using the product in automobile control unit or medical equipment, contact to ABLIC Inc. is indispensable.

■ Features

Operating voltage range: Read 2.5 V to 5.5 V

Write 2.5 V to 5.5 V

• Operation frequency: 6.5 MHz (4.5 V to 5.5 V)

• Write time: 4.0 ms max.

• SPI mode (0, 0) and (1, 1)

Page write
 32 bytes / page

Sequential read

Monitors write to the memory by a status register

Write protect: Software, Hardware
 Protect area: 25%, 50%, 100%
 Function to prevent malfunction by monitoring clock pulse

• Write protect function during the low power supply voltage

• CMOS schmitt input ($\overline{\text{CS}}$, SCK, SI, $\overline{\text{WP}}$, $\overline{\text{HOLD}}$)

• Endurance: $10^6 \text{ cycles/word}^{*1} \text{ (Ta = +85°C)}$

 8×10^5 cycles/word^{*1} (Ta = +105°C)

• Data retention: 100 years (Ta = +25°C)

50 years (Ta = +105°C)

Memory capacitance:
 8 K-bit

• Initial delivery state: FFh, SRWD = 0, BP1 = 0, BP0 = 0

• Operation temperature range: Ta = -40°C to +105°C

• Lead-free (Sn 100%), halogen-free

• AEC-Q100 qualified*2

*1. For each address (Word: 8-bit)

*2. Contact our sales office for details.

- 8-Pin SOP (JEDEC)
- 8-Pin TSSOP

S-25C160A H Series

105°C OPERATION SPI SERIAL E²PROM FOR AUTOMOTIVE

The S-25C160A H series devices are high-temperature operation SPI serial E^2 PROMs for automotive components. The S-25C160A H series has the capacity of 16 K-bit and the organization of 2048 words \times 8-bit. Page write and sequential read are available.

Caution Before using the product in automobile control unit or medical equipment, contact to ABLIC Inc. is indispensable.

■ Features

• Operating voltage range: Read 2.5 V to 5.5 V

Write 2.5 V to 5.5 V

• Operation frequency: 5.0 MHz (2.5 V to 5.5 V)

• Write time: 5.0 ms max.

• SPI mode (0, 0) and (1, 1)

• Page write: 32 bytes / page

Sequential read

• Monitors write to the memory by a status register

• Write protect: Software, Hardware Protect area: 25%, 50%, 100%

Function to prevent malfunction by monitoring clock pulse

• Write protect function during the low power supply voltage

• CMOS schmitt input (CS , SCK, SI, WP , HOLD)

• Endurance: 10^6 cycles/word^{*1} (Ta = +25°C)

 3×10^5 cycles/word^{*1} (Ta = +85°C) 2 × 10⁵ cycles/word^{*1} (Ta = +105°C)

• Data retention: 100 years (Ta = +25°C)

30 years (Ta = +85°C) 25 years (Ta = +105°C)

Memory capacitance: 16 K-bit

• Initial delivery state: FFh, SRWD = 0, BP1 = 0, BP0 = 0

• Operation temperature range: Ta = -40°C to +105°C

• Lead-free (Sn 100%), halogen-free

AEC-Q100 qualified^{*2}

*1. For each address (Word: 8-bit)

*2. Contact our sales office for details.

- 8-Pin SOP (JEDEC)
- 8-Pin TSSOP
- TMSOP-8

S-25C320A/640A H Series

105°C OPERATION SPI SERIAL E²PROM FOR AUTOMOTIVE

The S-25C320A/640A H series devices are high-temperature operation SPI serial E^2 PROMs for automotive components. The S-25C320A/640A H series has the capacity of 32 K-bit and 64 K-bit, and the organization is 4096 words \times 8-bit, 8192 words \times 8-bit, respectively.

Page write and sequential read are available.

Caution Before using the product in automobile control unit or medical equipment, contact to ABLIC Inc. is indispensable.

■ Features

Operating voltage range: Read 2.5 V to 5.5 V
 Write 2.5 V to 5.5 V

• Operation frequency: 5.0 MHz (2.5 V to 5.5 V)

• Write time: 5.0 ms max.

• SPI mode (0, 0) and (1, 1)

• Page write 32 bytes / page

Sequential read

Monitors write to the memory by a status register
 Write protect: Software, Hardware Protect area: 25%, 50%, 100%

Function to prevent malfunction by monitoring clock pulse
Write protect function during the low power supply voltage

• CMOS schmitt input (CS , SCK, SI, WP , HOLD)

• Endurance: 10^6 cycles/word^{*1} (Ta = +25°C)

 3×10^5 cycles/word^{*1} (Ta = +85°C) 2 × 10⁵ cycles/word^{*1} (Ta = +105°C)

• Data retention: 100 years (Ta = +25°C)

30 years (Ta = +85°C) 25 years (Ta = +105°C)

• Memory capacitance: S-25C320A 32 K-bit

S-25C640A 64 K-bit

• Initial delivery state: FFh, SRWD = 0, BP1 = 0, BP0 = 0

• Operation temperature range: $Ta = -40^{\circ}C$ to $+105^{\circ}C$

• Lead-free (Sn 100%), halogen-free

AEC-Q100 qualified*2

*1. For each address (Word: 8-bit)

*2. Contact our sales office for details.

- 8-Pin SOP (JEDEC)
- 8-Pin TSSOP
- TMSOP-8

S-25C128A H Series

105°C OPERATION SPI SERIAL E²PROM FOR AUTOMOTIVE

The S-25C128A H series devices are high-temperature operation SPI serial E²PROMs for automotive components. The S-25C128A H series has the capacity of 128 K-bit and the organization of 16384 words × 8-bit. Page write and sequential read are available.

Before using the product in automobile control unit or medical equipment, contact to ABLIC Inc. is Caution indispensable.

■ Features

• Operating voltage range: Read 2.5 V to 5.5 V

Write 2.5 V to 5.5 V

• Operation frequency: 5.0 MHz (2.5 V to 5.5 V)

• Write time: 5.0 ms max.

• SPI mode (0, 0) and (1, 1)

• Page write: 64 bytes / page

Sequential read

Monitors write to the memory by a status register

• Write protect: Software, Hardware Protect area: 25%, 50%, 100% • Function to prevent malfunction by monitoring clock pulse

• Write protect function during the low power supply voltage

• CMOS schmitt input (CS , SCK, SI, WP , HOLD)

 10^6 cycles/word^{*1} (Ta = +25°C) • Endurance:

> 3×10^5 cycles/word^{*1} (Ta = +85°C) 2×10^5 cycles/word^{*1} (Ta = +105°C)

• Data retention: 100 years ($Ta = +25^{\circ}C$)

> 30 years (Ta = $+85^{\circ}$ C) 25 years (Ta = +105°C)

• Memory capacitance: 128 K-bit

• Initial delivery state: FFh, SRWD = 0, BP1 = 0, BP0 = 0

• Operation temperature range: Ta = -40°C to +105°C

• Lead-free (Sn 100%), halogen-free

AEC-Q100 qualified*2

*1. For each address (Word: 8-bit)

*2. Contact our sales office for details.

- 8-Pin SOP (JEDEC)
- 8-Pin TSSOP

S-24CS01A/02A/04A H Series

FOR AUTOMOTIVE 105°C OPERATION 2-WIRE SERIAL E²PROM

The S-24CS01A/02A/04A H series is a high temperature operation 2-wire serial E^2PROM for automotive components. The S-24CS01A/02A/04A H series has the capacity of 1 K-bit, 2 K-bit and 4 K-bit, and the organization is 128 words \times 8 bits, 256 words \times 8 bits and 512 words \times 8 bits.

Page write and sequential read are available.

Caution Before using the product in automobile control unit or medical equipment, it is imperative to contact our sales representatives.

■ Features

• Operating voltage range: Read 2.55 V to 5.5 V (Ta = -40° C to $+105^{\circ}$ C)

Write 2.55 V to 5.5 V (Ta = -40° C to $+105^{\circ}$ C)

• Page write: 8 bytes / page (S-24CS01A/02A)

16 bytes / page (S-24CS04A)

Sequential read

• Operating Frequency: 400 kHz (V_{CC} = 2.55 V to 5.5 V, Ta = -40°C to +85°C)

350 kHz (V_{CC} = 2.55 V to 5.5 V, Ta = +85°C to +105°C)

• Write time: 10.0 ms max.

• Write protect function during the low power supply voltage

• Endurance: 10⁶ cycles/word*1 (Ta = +85°C)

 5×10^5 cycles/word*1 (Ta = +105°C)

• Data retention: 100 years (Ta = +25°C)

20 years (Ta = $+105^{\circ}$ C)

• Memory capacity: S-24CS01A 1 Kbit

S-24CS02A 2 Kbit

S-24CS04A 4 Kbit

Write protect: 100%Initial delivery state: FFh

• Operation temperature range: Ta = -40°C to +105°C

• Lead-free (Sn 100%), halogen-free

- 8-Pin SOP(JEDEC)
- 8-Pin TSSOP
- TMSOP-8

^{*1.} For each address (Word: 8-bit)

S-24C08C H Series

FOR AUTOMOTIVE 105°C OPERATION 2-WIRE SERIAL E²PROM

The S-24C08C H series is a high temperature operation 2-wire serial E²PROMs for automotive components. The S-24C08C H series has the capacity of 8 K-bit, and the organization is 1024 words × 8-bit. Page write and sequential read are available.

Caution Before using the product in automobile control unit or medical equipment, contact to ABLIC Inc. is indispensable.

■ Features

• Operation voltage range: Read 2.5 V to 5.5 V

> 2.5 V to 5.5 V Write

· Page write: 16 bytes / page

Sequential read

• Operation frequency: 400 kHz ($V_{CC} = 2.5 \text{ V to } 5.5 \text{ V}$)

• Write time: 5.0 ms max.

• Noise suppression: Schmitt trigger and noise filter on input pins (SCL, SDA)

• Write protect function during the low power supply voltage

 10^6 cycles / word^{*1} (Ta = +25°C) • Endurance:

 3×10^5 cycles / word^{*1} (Ta = +85°C) 2 × 10⁵cycles / word^{*1} (Ta = +105°C)

• Data retention: 100 years ($Ta = +25^{\circ}C$)

> 30 years (Ta = $+85^{\circ}$ C) 25 years ($Ta = +105^{\circ}C$)

 Memory capacity: 8 K-bit 100% • Write protect: FFh Initial delivery state:

• Operation temperature range: Ta = -40°C to +105°C

• Lead-free (Sn 100%), halogen-free

AEC-Q100 qualified*2

*1. For each address (Word: 8-bit)

*2. Contact our sales office for details.

- 8-Pin SOP (JEDEC)
- 8-Pin TSSOP
- TMSOP-8

S-24C16C H Series

FOR AUTOMOTIVE 105°C OPERATION 2-WIRE SERIAL E²PROM

The S-24C16C H series is a high temperature operation 2-wire serial E^2PROM for automotive components. The S-24C16C H series has the capacity of 16 K-bit, and the organization is 2048 words \times 8-bit. Page write and sequential read are available.

Caution Before using the product in automobile control unit or medical equipment, contact to ABLIC Inc. is indispensable.

■ Features

Operation voltage range: Read 2.5 V to 5.5 V

Write 2.5 V to 5.5 V

Page write: 16 bytes / page

Sequential read

Operation frequency:
 400 kHz (V_{CC} = 2.5 V to 5.5 V)

• Write time: 5.0 ms max.

Noise suppression
 Schmitt trigger and noise filter on input pins (SCL, SDA)

• Write protect function during the low power supply voltage

• Endurance: 10^6 cycles / word^{*1} (Ta = +25°C)

 3×10^5 cycles / word^{*1} (Ta = +85°C) 2 × 10⁵ cycles / word^{*1} (Ta = +105°C)

• Data retention: 100 years ($Ta = +25^{\circ}C$)

30 years (Ta = +85°C) 25 years (Ta = +105°C)

Memory capacity: 16 K-bit
Write protect: 100%
Initial delivery state: FFh

• Operation temperature range: Ta = -40°C to +105°C

• Lead-free (Sn 100%), halogen-free

AEC-Q100 qualified*2

*1. For each address (Word: 8-bit)

*2. Contact our sales office for details.

- 8-Pin SOP (JEDEC)
- 8-Pin TSSOP
- TMSOP-8

S-24C32C/64C H Series

FOR AUTOMOTIVE 105°C OPERATION 2-WIRE SERIAL E²PROM

The S-24C32C/64C H series is a high temperature operation 2-wire serial E^2PROM for automotive components. The S-24C32C/64C H series has the capacity of 32 K-bit and 64 K-bit, and the organization is 4096 words \times 8-bit, 8192 words \times 8-bit, respectively. Page write and sequential read are available.

Caution Before using the product in automobile control unit or medical equipment, contact to ABLIC Inc. is indispensable.

■ Features

Operating voltage range: Read 2.5 V to 5.5 V

Write 2.5 V to 5.5 V

Page write: 32 bytes / page

Sequential read

Operation frequency:
 400 kHz (V_{CC} = 2.5 V to 5.5 V)

• Write time: 5.0 ms max.

Noise suppression: Schmitt trigger and noise filter on input pins (SCL, SDA)

• Write protect function during the low power supply voltage

• Endurance: 10^6 cycles/word^{*1} (Ta = +25°C)

 3×10^5 cycles/word^{*1} (Ta = +85°C) 2 × 10⁵cycles/word^{*1} (Ta = +105°C)

• Data retention: 100 years (Ta = +25°C)

30 years (Ta = +85°C) 25 years (Ta = +105°C)

• Memory capacity: S-24C32C 32 K-bit

S-24C64C 64 K-bit

Write protect: 100%Initial delivery state: FFh

• Operation temperature range: $Ta = -40^{\circ}C \text{ to } +105^{\circ}C$

• Lead-free (Sn 100%), halogen-free

AEC-Q100 qualified*2

*1. For each address (Word: 8-bit)

*2. Contact our sales office for details.

- 8-Pin SOP (JEDEC)
- 8-Pin TSSOP
- TMSOP-8

S-24C128C H Series

FOR AUTOMOTIVE 105°C OPERATION 2-WIRE SERIAL E²PROM

The S-24C128C H series is a high temperature operation 2-wire serial E^2PROM for automotive components. The S-24C128C H series has the capacity of 128 K-bit, and the organization is 16384 words \times 8-bit. Page write and sequential read are available.

Caution Before using the product in automobile control unit or medical equipment, contact to ABLIC Inc. is indispensable.

■ Features

Operating voltage range:
 Read
 Write
 2.5 V to 5.5 V
 Write

• Page write: 64 bytes / page

• Sequential read

• Operation frequency: 400 kHz ($V_{CC} = 2.5 \text{ V}$ to 5.5 V)

• Write time: 5.0 ms max.

• Noise suppression: Schmitt trigger and noise filter on input pins (SCL, SDA)

• Write protect function during the low power supply voltage

• Endurance: $10^6 \text{ cycles/word}^{*1} \text{ (Ta = +25°C)}$

 3×10^5 cycles/word^{*1} (Ta = +85°C) 2 × 10⁵ cycles/word^{*1} (Ta = +105°C)

• Data retention: 100 years (Ta = +25°C)

30 years (Ta = +85°C) 25 years (Ta = +105°C)

Memory capacity: 128 K-bitWrite protect: 100%

• Initial delivery state: FFh

• Operation temperature range: Ta = -40°C to +105°C

• Lead-free (Sn 100%), halogen-free

AEC-Q100 qualified*2

*1. For each address (Word: 8-bit)

*2. Contact our sales office for details.

- 8-Pin SOP (JEDEC)
- 8-Pin TSSOP

S-93S46A/56A/66A

FOR AUTOMOTIVE 150°C OPERATION 3-WIRE SERIAL E²PROM

This IC is a high temperature operation 3-wire serial E^2PROM for automotive components. This IC has the capacity of 1 K-bit, 2 K-bit and 4 K-bit, and the organization is 64 words \times 16-bit, 128 words \times 16-bit and 256 words \times 16-bit, respectively. Sequential read is available, at which time addresses are automatically incremented in 16-bit blocks. The communication method is by the Microwire bus.

Caution Before using the product in automobile control unit or medical equipment, it is imperative to contact our sales representatives.

■ Features

· Operation voltage range

Read: 4.0 V to 5.5 V (Ta = -40° C to $+150^{\circ}$ C) Write: 4.0 V to 5.5 V (Ta = -40° C to $+150^{\circ}$ C)

Operation frequency: 1 MHz

 $(4.5 \text{ V to } 5.5 \text{ V}, \text{Ta} = -40^{\circ}\text{C to } +150^{\circ}\text{C})$

• Write time: 10.0 ms max.

· Sequential read

- · Write protect function during the low power supply voltage
- Function to protect against write due to erroneous instruction recognition

• CMOS schmitt input (CS, SK)

• Endurance*1: 2×10^5 cycle / word*2 (Ta = +150°C)

• Data retention: 100 years (Ta = +25°C) 50 years (Ta = +125°C)

20 years (Ta = $+150^{\circ}$ C)

Memory capacity

 S-93S46A:
 1 K-bit

 S-93S56A:
 2 K-bit

 S-93S66A:
 4 K-bit

 Initial delivery state:
 FFFFh

Burn-in specification: Wafer level burn-in
 Operation temperature range: Ta = -40°C to +150°C

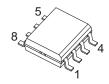
• Lead-free (Sn 100%), halogen-free

AEC-Q100 qualified*3

- *1. Refer to "■ Endurance" for details.
- *2. For each address (Word: 16-bit)
- *3. Contact our sales representatives for details.

■ Package

• 8-Pin SOP (JEDEC)



 $(5.0 \times 6.0 \times t1.75 \text{ mm})$

S-93A46B/56B/66B/76B/86B

FOR AUTOMOTIVE 125°C OPERATION 3-WIRE SERIAL E²PROM

This IC is a high temperature operation 3-wire serial E^2PROM for automotive components. This IC has the capacity of 1 K-bit, 2 K-bit, 4 K-bit, 8 K-bit and 16 K-bit, and the organization is 64 words \times 16-bit, 128 words \times 16-bit, 256 words \times 16-bit, 512 words \times 16-bit and 1024 words \times 16-bit, respectively. Sequential read is available, at which time addresses are automatically incremented in 16-bit blocks. The communication method is by the Microwire bus.

Caution Before using the product in automobile control unit or medical equipment, it is imperative to contact our sales representatives.

■ Features

Memory capacity

S-93A46B: 1 K-bit (64-word × 16-bit)
S-93A56B: 2 K-bit (128-word × 16-bit)
S-93A66B: 4 K-bit (256-word × 16-bit)
S-93A76B: 8 K-bit (512-word × 16-bit)
S-93A86B: 16 K-bit (1024-word × 16-bit)

· Operation voltage range

Read: 2.5 V to 5.5 V
Write: 2.5 V to 5.5 V
Operation frequency: 2.0 MHz max.
Write time: 4.0 ms max.

- Sequential read
- CMOS schmitt input (CS, SK, DI)
- · Write protect function during the low power supply voltage
- Function to protect against write due to erroneous instruction recognition

• Endurance: $10^6 \text{ cycle / word}^{*1} \text{ (Ta = +85°C)}$

 8×10^5 cycle / word*1 (Ta = +105°C)

 5×10^5 cycle / word*1 (Ta = +125°C)

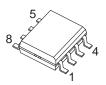
• Data retention: 100 years (Ta = +25°C)

50 years (Ta = +125°C)

- Initial delivery state: FFFFh
- Wafer level burn-in (standard specification)
- Operation temperature range: Ta = -40°C to +125°C
- Lead-free (Sn 100%), halogen-free
- AEC-Q100 qualified *2
- *1. For each address (Word: 16-bit)
- *2. Contact our sales representatives for details.

■ Packages

8-Pin SOP (JEDEC)



 $(5.0 \times 6.0 \times t1.75 \text{ mm})$

8-Pin TSSOP



 $(3.0 \times 6.4 \times t1.1 \text{ mm})$

TMSOP-8



 $(2.9 \times 4.0 \times t0.8 \text{ mm})$

• HSNT-8(2030)



 $(3.0\times2.0\times t0.5~mm)$

S-93C46C/56C/66C/76C/86C H Series

FOR AUTOMOTIVE 105°C OPERATION 3-WIRE SERIAL E²PROM

This IC is a high speed, low current consumption, 3-wire serial E^2PROM with a wide operating voltage range. This IC has the capacity of 1 K-bit, 2 K-bit, 4 K-bit, 8 K-bit and 16 K-bit, and the organization is 64 words \times 16-bit, 128 words \times 16-bit, 256 words \times 16-bit, 512 words \times 16-bit and 1024 words \times 16-bit, respectively. Sequential read is available, at which time addresses are automatically incremented in 16-bit blocks. The communication method is by the Microwire bus.

Caution Before using the product in automobile control unit or medical equipment, it is imperative to contact our sales representatives.

■ Features

Memory capacity

S-93C46C: 1 K-bit (64-word × 16-bit)
S-93C56C: 2 K-bit (128-word × 16-bit)
S-93C66C: 4 K-bit (256-word × 16-bit)
S-93C76C: 8 K-bit (512-word × 16-bit)
S-93C86C: 16 K-bit (1024-word × 16-bit)

· Operation voltage range

Read: 1.6 V to 5.5 V
Write: 1.8 V to 5.5 V
Operation frequency: 2.0 MHz max.
Write time: 4.0 ms max.

Sequential read

• Write protect function during the low power supply voltage

• Function to protect against write due to erroneous instruction recognition

• Endurance: $10^6 \text{ cycle / word}^{*1} \text{ (Ta = +85°C)}$

 8×10^5 cycle / word*1 (Ta = +105°C)

• Data retention: 100 years (Ta = +25°C) 50 years (Ta = +105°C)

• Initial delivery state: FFFFh

• Operation temperature range: Ta = -40°C to +105°C

• Lead-free (Sn 100%), halogen-free

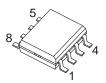
AEC-Q100 qualified*2

*1. For each address (Word: 16-bit)

*2. Contact our sales representatives for details.

■ Packages

8-Pin SOP (JEDEC)



 $(5.0 \times 6.0 \times t1.75 \text{ mm})$

8-Pin TSSOP



 $(3.0 \times 6.4 \times t1.1 \text{ mm})$

TMSOP-8



 $(2.9 \times 4.0 \times t0.8 \text{ mm})$

HSNT-8(2030)



 $(3.0\times2.0\times t0.5~mm)$

S-57TZ S Series

AUTOMOTIVE, 150°C OPERATION, HIGH-WITHSTAND VOLTAGE, HIGH-SPEED, ZERO CROSSING LATCH HALL EFFECT IC

This IC, developed by CMOS technology, is a high-accuracy Hall effect IC that operates with high temperature and high-withstand voltage.

The IC switches output voltage level when the IC detects magnetic flux density (magnetic field) polarity changes. The Zero Crossing Latch detection method realizes polarity changes detection with the higher accuracy than the conventional bipolar latch method. Using this IC with a magnet makes it possible to detect the rotation status in various devices.

ABLIC Inc. offers a "magnetic simulation service" that provides the ideal combination of magnets and our Hall effect ICs for customer systems. Our magnetic simulation service will reduce prototype production, development period and development costs. In addition, it will contribute to optimization of parts to realize high cost performance.

Caution This product can be used in vehicle equipment and in-vehicle equipment. Before using the product for these purposes, it is imperative to contact our sales representatives.

■ Features

- Uses a thin (t0.80 mm max.) TSOT-23-3S or ultra-thin (t0.50 mm max.) HSNT-6(2025) package, allowing for device miniaturization
- Contributes to reduction of mechanism operation dispersion through high accuracy detection of magnetic flux density (magnetic field) polarity changes
- Suitable for devices which require high quality due to the production system of this IC which certifies automotive
 application quality
- · Contributes to device safe design with a built-in reverse voltage protection circuit and output current limit circuit

■ Specifications

Pole detection: Zero Crossing Latch detection
 Output logic*1: Vout = "L" at S pole detection

 $V_{OUT} = "H"$ at S pole detection

For more information regarding our magnetic simulation service, contact our sales representatives.

• Output form*1: Nch open-drain output

Nch driver + built-in pull-up resistor (1.2 k Ω typ.)

• Zero crossing latch point: $B_Z = 0.0 \text{ mT typ.}$ • Release point (S pole)*1: $B_{RS} = 3.0 \text{ mT typ.}$ $B_{RS} = 6.0 \text{ mT typ.}$

• Chopping frequency: fc = 500 kHz typ.

• Output delay time: $t_D = 8.0 \,\mu s$ typ. • Power supply voltage range*2: $V_{DD} = 2.7 \,V$ to 26.0 V

• Built-in regulator

• Built-in reverse voltage protection circuit

• Built-in output current limit circuit

• Operation temperature range: $Ta = -40^{\circ}C$ to $+150^{\circ}C$

• Lead-free (Sn 100%), halogen-free

AEC-Q100 qualified*3

- *1. The option can be selected.
- *2. $V_{DD} = 2.7 \text{ V}$ to 5.5 V when output form is Nch driver + built-in pull-up resistor (1.2 k Ω typ.)
- *3. Contact our sales representatives for details.

Applications

- DC brushless motor for automotive applications
- Automobile equipment
- Housing equipment
- Industrial equipment
- Packages
- TSOT-23-3S
- HSNT-6(2025)

S-57RB S Series

AUTOMOTIVE, 150°C OPERATION, HIGH-WITHSTAND VOLTAGE, HIGH-SPEED, BIPOLAR HALL EFFECT LATCH IC

This IC, developed by CMOS technology, is a high-accuracy Hall effect latch IC that operates with high temperature and high-withstand voltage.

The output voltage level changes when this IC detects the intensity level of magnetic flux density and a polarity change. Using this IC with a magnet makes it possible to detect the rotation status in various devices.

ABLIC Inc. offers a "magnetic simulation service" that provides the ideal combination of magnets and our Hall effect ICs for customer systems. Our magnetic simulation service will reduce prototype production, development period and development costs. In addition, it will contribute to optimization of parts to realize high cost performance.

For more information regarding our magnetic simulation service, contact our sales representatives.

ABLIC Inc. offers FIT rate calculated based on actual customer usage conditions in order to support customer functional safety design.

For more information regarding our FIT rate calculation, contact our sales representatives.

Caution This product can be used in vehicle equipment and in-vehicle equipment. Before using the product for these purposes, it is imperative to contact our sales representatives.

■ Features

- Uses a thin (t0.80 mm max.) TSOT-23-3S or ultra-thin (t0.50 mm max.) HSNT-6(2025) package, allowing for device miniaturization
- Contributes to reduction of mechanism operation dispersion with high-accuracy magnetic characteristics (Typ. value ± 1.0 mT) (Refer to "■ Magnetic Characteristics" for details.)
- Our production system certifies automotive application quality, which allows for use in devices which require high quality
- · Contributes to device safe design with a built-in reverse voltage protection circuit and output current limit circuit

Specifications

• Pole detection: Bipolar latch

• Output logic*1: Vout = "L" at S pole detection

Vout = "H" at S pole detection

• Output form*1: Nch open-drain output

Nch driver + built-in pull-up resistor (1.2 k Ω typ.)

• Magnetic sensitivity*1: Bop = 0.5 mT typ.

 $B_{OP} = 2.2 \text{ mT typ.}$ $B_{OP} = 3.0 \text{ mT typ.}$ $B_{OP} = 6.0 \text{ mT typ.}$

 $B_{OP} = 10.0 \text{ mT typ.}$ $f_C = 500 \text{ kHz typ.}$

• Output delay time: $t_D = 8.0 \mu s \text{ typ.}$

• Power supply voltage range*2: V_{DD} = 2.7 V to 26.0 V

• Built-in regulator

• Chopping frequency:

- Built-in reverse voltage protection circuit
- Built-in output current limit circuit
- Operation temperature range: Ta = -40°C to +150°C
- Lead-free (Sn 100%), halogen-free
- AEC-Q100 qualified*3
 - ***1.** The option can be selected.
 - *2. $V_{DD} = 2.7 \text{ V}$ to 5.5 V when output form is Nch driver + built-in pull-up resistor (1.2 k Ω typ.)
 - *3. Contact our sales representatives for details.

Applications

- DC brushless motor for automotive applications
- Automobile equipment
- Housing equipment
- Industrial equipment

Packages

- TSOT-23-3S
- HSNT-6(2025)

S-57P1 S Series

FOR AUTOMOTIVE 150°C OPERATION HIGH-WITHSTAND VOLTAGE HIGH-SPEED BIPOLAR HALL EFFECT LATCH IC

This IC, developed by CMOS technology, is a high-accuracy Hall effect latch IC that operates with high temperature and high-withstand voltage.

The output voltage changes when this IC detects the intensity level of magnetic flux density and a polarity change. Using this IC with a magnet makes it possible to detect the rotation status in various devices.

This IC includes a reverse voltage protection circuit and an output current limit circuit.

High-density mounting is possible by using the small SOT-23-3S package.

Due to its high-accuracy magnetic characteristics, this IC enables the user to reduce the operational variation in the system.

ABLIC Inc. offers a "magnetic simulation service" that provides the ideal combination of magnets and our Hall effect ICs for customer systems. Our magnetic simulation service will reduce prototype production, development period and development costs. In addition, it will contribute to optimization of parts to realize high cost performance.

For more information regarding our magnetic simulation service, contact our sales office.

Caution This product can be used in vehicle equipment and in-vehicle equipment. Before using the product in the purpose, contact to ABLIC Inc. is indispensable.

■ Features

Pole detection:
 Bipolar latch

• Output logic*1: $V_{OUT} = "L"$ at S pole detection

V_{OUT} = "H" at S pole detection

Output form:
 Nch open-drain output

• Magnetic sensitivity*1: $B_{OP} = 0.5 \text{ mT typ.}$

 $B_{OP} = 1.5 \text{ mT typ.}$

 $B_{OP} = 2.2 \text{ mT typ.}$

 $B_{OP} = 3.0 \text{ mT typ.}$

• Chopping frequency: $f_C = 500 \text{ kHz typ.}$

• Output delay time: $t_D = 8.0 \mu s \text{ typ.}$

Power supply voltage range:
 V_{DD} = 2.7 V to 26.0 V

Built-in regulator

• Built-in reverse voltage protection circuit

• Built-in output current limit circuit

Operation temperature range:

• Lead-free (Sn 100%), halogen-free

• AEC-Q100 qualified *2

*1. The option can be selected.

*2. Contact our sales office for details.

Applications

- Automobile equipment
- Home appliance
- DC brushless motor
- Housing equipment
- Industrial equipment

■ Package

• SOT-23-3S

Ta = -40°C to +150°C

S-57K1 A Series

FOR AUTOMOTIVE 125°C OPERATION HIGH-WITHSTAND VOLTAGE HIGH-SPEED BIPOLAR HALL EFFECT LATCH IC

This IC, developed by CMOS technology, is a high-accuracy Hall effect latch IC that operates with high temperature and high-withstand voltage.

The output voltage changes when this IC detects the intensity level of magnetic flux density and a polarity change. Using this IC with a magnet makes it possible to detect the rotation status in various devices.

This IC includes a reverse voltage protection circuit and an output current limit circuit.

High-density mounting is possible by using the small SOT-23-3 package.

Due to its high-accuracy magnetic characteristics, this IC can make operation's dispersion in the system combined with magnet smaller.

ABLIC Inc. offers a "magnetic simulation service" that provides the ideal combination of magnets and our Hall effect ICs for customer systems. Our magnetic simulation service will reduce prototype production, development period and development costs. In addition, it will contribute to optimization of parts to realize high cost performance.

For more information regarding our magnetic simulation service, contact our sales office.

Caution This product can be used in vehicle equipment and in-vehicle equipment. Before using the product in the purpose, contact to ABLIC Inc. is indispensable.

■ Features

· Pole detection: Bipolar latch

• Output logic*1: V_{OUT} = "L" at S pole detection Vout = "H" at S pole detection

• Output form*1: Nch open-drain output,

Nch driver + built-in pull-up resistor

 Magnetic sensitivity*1: $B_{OP} = 3.0 \text{ mT typ.}$ $B_{OP} = 6.0 \text{ mT typ.}$

 $f_C = 500 \text{ kHz typ.}$ • Chopping frequency: • Output delay time: $t_D = 8.0 \,\mu s \,typ.$

• Power supply voltage range: $V_{DD} = 3.5 \text{ V to } 26.0 \text{ V}$

• Built-in regulator

• Built-in reverse voltage protection circuit

• Built-in output current limit circuit

• Operation temperature range:

• Lead-free (Sn 100%), halogen-free

AEC-Q100 qualified*2

*1. The option can be selected.

*2. Contact our sales office for details.

- Automobile equipment
- Home appliance

■ Applications

- DC brushless motor
- Housing equipment
- · Industrial equipment

■ Package

• SOT-23-3

 $Ta = -40^{\circ}C \text{ to } +125^{\circ}C$

S-57GS/GN S Series

AUTOMOTIVE, 150°C OPERATION, HIGH-WITHSTAND VOLTAGE, HIGH-SPEED, UNIPOLAR DETECTION TYPE HALL EFFECT SWITCH IC

This IC, developed by CMOS technology, is a high-accuracy Hall effect switch IC that operates with high temperature and high-withstand voltage.

The output voltage level changes when this IC detects the intensity level of magnetic flux density. Using this IC with a magnet makes it possible to detect the open / close in various devices.

ABLIC Inc. offers a "magnetic simulation service" that provides the ideal combination of magnets and our Hall effect ICs for customer systems. Our magnetic simulation service will reduce prototype production, development period and development costs. In addition, it will contribute to optimization of parts to realize high cost performance.

For more information regarding our magnetic simulation service, contact our sales representatives.

ABLIC Inc. offers FIT rate calculated based on actual customer usage conditions in order to support customer functional safety design.

For more information regarding our FIT rate calculation, contact our sales representatives.

Caution This product can be used in vehicle equipment and in-vehicle equipment. Before using the product for these purposes, it is imperative to contact our sales representatives.

■ Features

- Uses a thin (t0.80 mm max.) TSOT-23-3S or ultra-thin (t0.50 mm max.) HSNT-6(2025) package, contributing to the enhancement of the designs of devices
- Contributes to accurate mechanism operation with high-accuracy magnetic characteristics (Refer to **"■ Magnetic** Characteristics" for details.)
- Suitable for devices which require high quality due to the production system of this IC which certifies automotive application quality
- · Contributes to device safe design with a built-in reverse voltage protection circuit and output current limit circuit

Specifications

• Pole detection: Unipolar detection

• Output logic*1: Active "L"

Active "H"

• Output form*1: Nch open-drain output

Nch driver + built-in pull-up resistor (1.2 k Ω typ.)

• Magnetic sensitivity*1: $B_{OP} = 3.0 \text{ mT typ.}$

 $B_{OP} = 6.0 \text{ mT typ.}$ $B_{OP} = 10.0 \text{ mT typ.}$

 $B_{OP} = 15.0 \text{ mT typ.}$

• Chopping frequency: $f_C = 500 \text{ kHz typ.}$ • Output delay time: $f_D = 8.0 \text{ } \mu \text{s typ.}$

Output delay time.
 Power supply voltage range*2:
 V_{DD} = 2.7 V to 26.0 V

• Built-in regulator

• Built-in reverse voltage protection circuit

• Built-in output current limit circuit

• Operation temperature range: $Ta = -40^{\circ}C$ to $+150^{\circ}C$

• Lead-free (Sn 100%), halogen-free

AEC-Q100 qualified*3

- ***1.** The option can be selected.
- *2. V_{DD} = 2.7 V to 5.5 V when output form is Nch driver + built-in pull-up resistor (1.2 k Ω typ.)
- *3. Contact our sales representatives for details.

Applications

- Automobile equipment
- Housing equipment
- Industrial equipment

- TSOT-23-3S
- HSNT-6(2025)

S-57GD S Series

AUTOMOTIVE, 150°C OPERATION, HIGH-WITHSTAND VOLTAGE, HIGH-SPEED, OMNIPOLAR DETECTION TYPE HALL EFFECT SWITCH IC

This IC, developed by CMOS technology, is a high-accuracy Hall effect switch IC that operates with high temperature and high-withstand voltage.

The output voltage level changes when this IC detects the intensity level of magnetic flux density. Using this IC with a magnet makes it possible to detect the open / close in various devices.

ABLIC Inc. offers a "magnetic simulation service" that provides the ideal combination of magnets and our Hall effect ICs for customer systems. Our magnetic simulation service will reduce prototype production, development period and development costs. In addition, it will contribute to optimization of parts to realize high cost performance.

For more information regarding our magnetic simulation service, contact our sales representatives.

ABLIC Inc. offers FIT rate calculated based on actual customer usage conditions in order to support customer functional safety design.

For more information regarding our FIT rate calculation, contact our sales representatives.

Caution This product can be used in vehicle equipment and in-vehicle equipment. Before using the product for these purposes, it is imperative to contact our sales representatives.

■ Features

- Uses a thin (t0.80 mm max.) TSOT-23-3S or ultra-thin (t0.50 mm max.) HSNT-6(2025) package, contributing to the enhancement of the designs of devices
- Contributes to accurate mechanism operation with high-accuracy magnetic characteristics (Refer to **"■ Magnetic** Characteristics" for details.)
- Suitable for devices which require high quality due to the production system of this IC which certifies automotive application quality
- · Contributes to device safe design with a built-in reverse voltage protection circuit and output current limit circuit

Specifications

• Pole detection: Omnipolar detection

• Output logic*1: Active "L"

Active "H"

• Output form*1: Nch open-drain output

Nch driver + built-in pull-up resistor (1.2 k Ω typ.)

• Magnetic sensitivity*1: Bop = 3.0 mT typ.

 $B_{OP} = 6.0 \text{ mT typ.}$ $B_{OP} = 10.0 \text{ mT typ.}$

 $B_{OP} = 15.0 \text{ mT typ.}$

Chopping frequency: f_C = 500 kHz typ.
 Output delay time: t_D = 16.0 us typ.

• Output delay time: $t_D = 16.0 \,\mu s$ typ. • Power supply voltage range*2: $V_{DD} = 2.7 \,V$ to 26.0 V

• Built-in regulator

• Built-in reverse voltage protection circuit

• Built-in output current limit circuit

• Operation temperature range: $Ta = -40^{\circ}C$ to $+150^{\circ}C$

• Lead-free (Sn 100%), halogen-free

AEC-Q100 qualified*3

- *1. The option can be selected.
- *2. V_{DD} = 2.7 V to 5.5 V when output form is Nch driver + built-in pull-up resistor (1.2 k Ω typ.)
- *3. Contact our sales representatives for details.

Applications

- Automobile equipment
- Housing equipment
- Industrial equipment

- TSOT-23-3S
- HSNT-6(2025)

S-57A1 A Series

FOR AUTOMOTIVE 125°C OPERATION HIGH-WITHSTAND VOLTAGE HIGH-SPEED UNIPOLAR DETECTION TYPE HALL EFFECT SWITCH IC

This IC, developed by CMOS technology, is a high-accuracy Hall effect switch IC that operates with high temperature and high-withstand voltage.

The output voltage changes when this IC detects the intensity level of magnetic flux density. Using this IC with a magnet makes it possible to detect the open / close and rotation status in various devices.

This IC includes a reverse voltage protection circuit and an output current limit circuit.

High-density mounting is possible by using the small SOT-23-3 package.

Due to its high-accuracy magnetic characteristics, this IC can make operation's dispersion in the system combined with magnet smaller.

ABLIC Inc. offers a "magnetic simulation service" that provides the ideal combination of magnets and our Hall effect ICs for customer systems. Our magnetic simulation service will reduce prototype production, development period and development costs. In addition, it will contribute to optimization of parts to realize high cost performance.

For more information regarding our magnetic simulation service, contact our sales office.

Caution This product can be used in vehicle equipment and in-vehicle equipment. Before using the product in the purpose, contact to ABLIC Inc. is indispensable.

■ Features

Pole detection*1: Detection of S pole
 Detection of N pole

• Output logic*1: Active "L"

Active "H"

• Output form*1: Nch open-drain output

Nch driver + built-in pull-up resistor

 $\begin{array}{lll} \bullet \mbox{ Magnetic sensitivity}^{\star 1} : & \mbox{B}_{OP} = 3.0 \mbox{ mT typ.} \\ \bullet \mbox{ B}_{OP} = 6.0 \mbox{ mT typ.} \\ \bullet \mbox{ Chopping frequency:} & \mbox{f}_{C} = 250 \mbox{ kHz typ.} \\ \bullet \mbox{ Output delay time:} & \mbox{t}_{D} = 16.0 \mbox{ } \mu \mbox{s typ.} \\ \bullet \mbox{ Power supply voltage range:} & \mbox{V}_{DD} = 3.5 \mbox{ V to } 26.0 \mbox{ V} \\ \end{array}$

· Built-in regulator

• Built-in reverse voltage protection circuit

Built-in output current limit circuit

Operation temperature range:

• Lead-free (Sn 100%), halogen-free

AEC-Q100 qualified*2

*1. The option can be selected.

*2. Contact our sales office for details.

Ta = -40° C to $+125^{\circ}$ C

■ Applications

- Automobile equipment
- Home appliance
- DC brushless motor
- Housing equipment
- Industrial equipment

■ Package

• SOT-23-3

S-35190A H Series

FOR AUTOMOTIVE 105°C OPERATION 3-WIRE REAL-TIME CLOCK

The S-35190A H Series is a 105°C operation CMOS 3-wire real-time clock IC which operates with the very low current consumption in the wide range of operation voltage. The operation voltage is 1.3 V to 5.5 V so that the S-35190A H Series can be used for various power supplies from main supply to backup battery. Due to the 0.25 μA current consumption and wide range of power supply voltage at time keeping, the S-35190A H Series makes the battery life longer. In the system which operates with a backup battery, the included free registers can be used as the function for user's backup memory. Users always can take back the information in the registers which is stored before power-off the main power supply, after the voltage is restored.

The S-35190A H Series has the function to correct advance / delay of the clock data speed, in the wide range, which is caused by the crystal oscillation circuit's frequency deviation. Correcting according to the temperature change by combining this function and a temperature sensor, it is possible to make a high precise clock function which is not affected by the ambient temperature.

Caution This product can be used in vehicle equipment and in-vehicle equipment. Before using the product in the purpose, contact to ABLIC Inc. is indispensable.

■ Features

• Low current consumption: 0.25 μ A typ. ($V_{DD} = 3.0 \text{ V}$, Ta = +25°C)

Wide range of operating voltage: 1.3 V to 5.5 V

Built-in clock correction function

Built-in free user register

- 3-wire (MICROWIRE) CPU interface
- · Built-in alarm interrupter
- Built-in flag generator during detection of low power voltage or at power-on
- · Auto calendar up to the year 2099, automatic leap year calculation function
- Built-in constant-voltage circuit
- Built-in 32.768 kHz crystal oscillation circuit (built-in C_d, external C_g)
- Operating temperature range:

 $Ta = -40^{\circ}C \text{ to } +105^{\circ}C$

- Lead-free (Sn 100%), halogen-free
- AEC-Q100 qualified^{*1}
- *1. Contact our sales office for details.

- 8-Pin SOP (JEDEC)
- 8-Pin TSSOP

S-35390A H Series

FOR AUTOMOTIVE 105°C OPERATION 2-WIRE REAL-TIME CLOCK

The S-35390A H Series is a 105° C operation CMOS 2-wire real-time clock IC which operates with the very low current consumption in the wide range of operation voltage. The operation voltage is 1.3 V to 5.5 V so that the S-35390A H Series can be used for various power supplies from main supply to backup battery. Due to the $0.25 \,\mu\text{A}$ current consumption and wide range of power supply voltage at time keeping, the S-35390A H Series makes the battery life longer. In the system which operates with a backup battery, the included free registers can be used as the function for user's backup memory. Users always can take back the information in the registers which is stored before power-off the main power supply, after the voltage is restored.

The S-35390A H Series has the function to correct advance / delay of the clock data speed, in the wide range, which is caused by the crystal oscillation circuit's frequency deviation. Correcting according to the temperature change by combining this function and a temperature sensor, it is possible to make a high precise clock function which is not affected by the ambient temperature.

Caution This product can be used in vehicle equipment and in-vehicle equipment. Before using the product in the purpose, contact to ABLIC Inc. is indispensable.

■ Features

• Low current consumption: 0.25 μ A typ. (V_{DD} = 3.0 V, Ta = +25°C)

Wide range of operating voltage: 1.3 V to 5.5 V

Built-in clock correction function

· Built-in free user register

- 2-wire (I²C-bus) CPU interface
- Built-in alarm interrupter
- Built-in flag generator during detection of low power voltage or at power-on
- Auto calendar up to the year 2099, automatic leap year calculation function
- Built-in constant voltage circuit
- Built-in 32.768 kHz crystal oscillation circuit (built-in C_d, external C_q)
- Operating temperature range: Ta = -40° C to $+105^{\circ}$ C
- Lead-free (Sn 100%), halogen-free
- AEC-Q100 qualified*1

Packages

- 8-Pin SOP (JEDEC)
- 8-Pin TSSOP

^{*1.} Contact our sales office for details.

S-35710 A Series

CONVENIENCE TIMER

AUTOMOTIVE, 125°C OPERATION, 2-WIRE TIMER

The convenience timer is a CMOS timer IC which operates with low current consumption, and is suitable for the time management of the relative time.

The S-35710 Series compares the timer value and the value written to the internal register, and outputs an interrupt signal when the values match each other.

The timer of the S-35710 Series is a 24-bit binary-up counter.

The internal register data can be set freely by users via a 2-wire serial interface. Consequently, the time before the occurrence of an interrupt signal can be set freely.

Caution This product can be used in vehicle equipment and in-vehicle equipment. Before using the product for these purposes, it is imperative to contact our sales representatives.

■ Features

Alarm interrupt function:
 Settable on the second time scale from 1 second to 194 days

(Approximately half a year)

• Low current consumption: 0.2 μ A typ. (Quartz crystal: $C_L = 6.0$ pF, $V_{DD} = 3.0$ V, $T_A = +25$ °C)

• Wide range of operation voltage: 1.8 V to 5.5 V

• 2-wire (I2C-bus) CPU interface

• Built-in 32.768 kHz crystal oscillation circuit

• Operation temperature range: Ta = -40°C to +125°C

• Lead-free (Sn 100%), halogen-free

AEC-Q100 qualified*1

*1. Contact our sales representatives for details.

■ Application

• Time management of various systems during the sleep period

Package

S-35710M A Series

CONVENIENCE TIMER

AUTOMOTIVE, 125°C OPERATION, 2-WIRE TIMER WITH BUILT-IN QUARTZ CRYSTAL

The convenience timer is a CMOS timer IC which operates with low current consumption, and is suitable for the time management of the relative time.

The S-35710M compares the timer value and the value written to the internal register and outputs an interrupt signal when the values match each other.

The timer of the S-35710M is a 24-bit binary-up counter.

The internal register data can be set freely by users via a 2-wire serial interface. Consequently, the time before the occurrence of an interrupt signal can be set freely.

Since the S-35710M has a built-in quartz crystal, a matching assessment of the IC and the quartz crystal is unnecessary. Moreover, the number of external parts can also be reduced.

Caution This product can be used in vehicle equipment and in-vehicle equipment. Before using the product for these purposes, it is imperative to contact our sales representatives.

■ Features

Built-in 32.768 kHz quartz crystal

Alarm interrupt function: Settable on the second time scale from 1 second to 194 days

(Approximately half a year)

• Low current consumption: 0.25 μ A typ. (V_{DD} = 3.0 V, Ta = +25°C)

Wide range of operation voltage:
 1.8 V to 5.5 V

• 2-wire (I2C-bus) CPU interface

• Operation temperature range: Ta = -40°C to +125°C

• Lead-free (Sn 100%), halogen-free

AEC-Q100/Q200 qualified*1

■ Application

• Time management of various systems during the sleep period

■ Package

• HSOP-8Q

^{*1.} Contact our sales representatives for details.

S-35720 A Series

CONVENIENCE TIMER

AUTOMOTIVE, 125°C OPERATION, TIMER WITH INTERRUPT TIME SETTING PIN

The convenience timer is a CMOS timer IC which operates with low current consumption, and is suitable for the time management of the relative time.

The S-35720 Series compares the timer value and the value set to the SET0 pin and the SET1 pin, and outputs an interrupt signal when the values match each other.

The timer of the S-35720 Series is a 24-bit binary-up counter.

4 types of interrupt time can be selected depending on the SET0 pin and the SET1 pin settings.

Caution This product can be used in vehicle equipment and in-vehicle equipment. Before using the product for these purposes, it is imperative to contact our sales representatives.

■ Features

Alarm interrupt function: Settable interrupt time

Selectable as the option on the second time scale from 1 second to 194 days

(Approximately half a year)

• Low current consumption: 0.2 μ A typ. (Quartz crystal: $C_L = 6.0$ pF, $V_{DD} = 3.0$ V, $T_a = +25$ °C)

Wide range of operation voltage: 1.8 V to 5.5 V

• Built-in 32.768 kHz crystal oscillation circuit

• Operation temperature range: Ta = -40°C to +125°C

• Lead-free (Sn 100%), halogen-free

AEC-Q100 qualified*1

*1. Contact our sales representatives for details.

■ Application

· Time management of various systems during the sleep period

■ Package

TMSOP-8

S-35730 A Series

CONVENIENCE TIMER

AUTOMOTIVE, 125°C OPERATION, CLOCK PULSE OUTPUT, TIMER WITH FREQUENCY SETTING PIN

The convenience timer is a CMOS timer IC which operates with low current consumption, and is suitable for the time management of the relative time.

The S-35730 Series outputs the clock pulse.

4 types of clock pulse frequency can be selected from 1 Hz to 32.768 kHz depending on the SET0 pin and the SET1 pin settings.

Caution This product can be used in vehicle equipment and in-vehicle equipment. Before using the product in the purpose, contact to ABLIC Inc. is indispensable.

■ Features

Clock pulse output function:
 Settable clock pulse frequency, with an output control pin

• Low current consumption: 0.7 μ A typ. (Quartz crystal: C_L = 6.0 pF, V_{DD} = 3.0 V, ENBL pin = "H", Ta = +25°C,

FOUT pin = Nch open-drain output)

• Wide range of operation voltage: 1.8 V to 5.5 V

• Built-in 32.768 kHz crystal oscillation circuit

• Operation temperature range: Ta = -40°C to +125°C

• Lead-free (Sn 100%), halogen-free

AEC-Q100 qualified*1

*1. Contact our sales office for details.

■ Applications

- · Intermittent operation of various systems
- Regular status monitoring of various systems

■ Package

S-35740 A Series

CONVENIENCE TIMER

AUTOMOTIVE, 125°C OPERATION, 2-WIRE INTERVAL TIMER

The convenience timer is a CMOS timer IC which operates with low current consumption, and is suitable for the time management of the relative time.

The S-35740 Series outputs the fixed-cycle interrupt signal. The frequency and duty ratio of the fixed-cycle interrupt signal can be set freely by users via a 2-wire serial interface.

The S-35740 Series has a 24-bit timer. For example, users can obtain the cumulative energization time of the system since the timer performs a count-up action every second.

Caution This product can be used in vehicle equipment and in-vehicle equipment. Before using the product in the purpose, contact to ABLIC Inc. is indispensable.

■ Features

• Fixed-cycle interrupt signal output function: Settable frequency and duty ratio, with an output control pin

• Low current consumption: 0.2 μ A typ.

(Quartz crystal: $C_L = 6.0 \text{ pF}$, $V_{DD} = 3.0 \text{ V}$, ENBL pin = "H", Ta = $+25^{\circ}$ C)

• Wide range of operation voltage: 1.8 V to 5.5 V

• 2-wire (I2C-bus) CPU interface

• Built-in 32.768 kHz crystal oscillation circuit

• Operation temperature range: Ta = -40°C to +125°C

• Lead-free (Sn 100%), halogen-free

AEC-Q100 qualified*1

*1. Contact our sales office for details.

■ Application

- Intermittent operation of various systems
- Regular status monitoring of various systems

■ Package

S-35770 A Series

CONVENIENCE TIMER

AUTOMOTIVE, 125°C OPERATION, 2-WIRE COUNTER

The convenience timer is a CMOS timer IC which operates with low current consumption, and is suitable for the time management of the relative time.

The S-35770 Series counts the number of clocks input from an external device.

The counter of the S-35770 Series is a 24-bit binary-up counter.

The counter data can be read via a 2-wire serial interface.

Caution This product can be used in vehicle equipment and in-vehicle equipment. Before using the product in the purpose, contact to ABLIC Inc. is indispensable.

■ Features

• External clock signal count function: Countable from 0 to 16,777,215, with output pin for counter loop flag

• Low current consumption: 0.01 μ A typ. (V_{DD} = 3.0 V, Ta = +25°C, out of communication (CLKIN pin = 0 V))

• Wide range of operation voltage: 1.5 V to 5.5 V

• 2-wire (I2C-bus) CPU interface

• Operation temperature range: Ta = -40°C to +125°C

• Lead-free (Sn 100%), halogen-free

• AEC-Q100 qualified*1

*1. Contact our sales office for details.

■ Application

• Various pulse counters

■ Package

S-19630A

AUTOMOTIVE, 125°C OPERATION, LOW INPUT OFFSET VOLTAGE CMOS OPERATIONAL AMPLIFIER

This IC incorporates a general purpose analog circuit in a small package. This is a zero-drift operational amplifier with Rail-to-Rail input and output, which uses chopper-stabilizing techniques to provide low input offset voltage.

The S-19630AB is a dual operational amplifier (2 circuits), which is suitable for applications requiring less offset voltage.

Caution This product can be used in vehicle equipment and in-vehicle equipment. Before using the product for these purposes, it is imperative to contact our sales representatives.

■ Features

• Low input offset voltage: $V_{IO} = +50 \mu V \text{ max.}$ (Ta = $-40^{\circ}\text{C to } +125^{\circ}\text{C}$)

• Low input offset voltage drift: $\frac{\Delta V_{IO}}{\Delta Ta} = \pm 25 \text{ nV/°C typ. (V}_{DD} = 30.0 \text{ V, Ta} = -40 ^{\circ}\text{C to} + 125 ^{\circ}\text{C)}$

Operation power supply voltage range: V_{DD} = 4.0 V to 36.0 V
 Low current consumption (Per circuit): I_{DD} = 250 µA typ.

• Low input noise voltage: $V_{NOISE_pp} = 0.8 \,\mu\text{Vpp typ.}$ (f = 0.1 Hz to 10 Hz)

• Low input noise voltage density: $V_{NOISE} = 25 \text{ nV}/\sqrt{\text{Hz typ.}}$ (f = 1 kHz)

Built-in output current limit circuit:
 Overcurrent limit when output pin is short-circuited

• Internal phase compensation: No external parts required

Rail-to-Rail input and output

• Operation temperature range: Ta = -40°C to +125°C

• Lead-free (Sn 100%), halogen-free

• AEC-Q100 qualified*1

*1. Contact our sales representatives for details.

Applications

- High-accuracy current detection
- · Various sensor interfaces
- Strain gauge amplifier

■ Package

S-19611A

AUTOMOTIVE, 105°C OPERATION, LOW INPUT OFFSET VOLTAGE CMOS OPERATIONAL AMPLIFIER

This IC incorporates a general purpose analog circuit in a small package. This is a zero-drift operational amplifier with Rail-to-Rail input and output, which uses auto-zeroing techniques to provide low input offset voltage.

This IC is suitable for applications requiring less offset voltage.

The S-19611AB is a dual operational amplifier (2 circuits).

Caution This product can be used in vehicle equipment and in-vehicle equipment. Before using the product for these purposes, it is imperative to contact our sales representatives.

■ Features

• Low input offset voltage: $V_{IO} = +17 \mu V \text{ max.}$ (Ta = +25°C)

 $V_{IO} = +100 \mu V \text{ max.} (Ta = -40^{\circ}\text{C to } +105^{\circ}\text{C})$

• Operation power supply voltage range: $V_{DD} = 2.65 \text{ V}$ to 5.50 V • Low current consumption (Per circuit): $I_{DD} = 200 \,\mu\text{A}$ typ.

• Internal phase compensation: No external parts required

• Rail-to-Rail input and output

• Operation temperature range: Ta = -40°C to +105°C

• Lead-free (Sn 100%), halogen-free

AEC-Q100 qualified*1

■ Applications

- High-accuracy current detection
- · Various sensor interfaces
- Strain gauge amplifier

■ Package

^{*1.} Contact our sales representatives for details.

S-19610A

AUTOMOTIVE, 125°C OPERATION, CMOS OPERATIONAL AMPLIFIER

This IC incorporates a general purpose analog circuit in a small package. This is a CMOS type operational amplifier with phase compensation circuit, which operates at a low voltage and low current consumption. The S-19610AB is a dual operational amplifier (2 circuits).

Caution This product can be used in vehicle equipment and in-vehicle equipment. Before using the product in the purpose, contact to ABLIC Inc. is indispensable.

■ Features

• Low input offset voltage: $V_{IO} = +6.0 \text{ mV max.}$ (Ta = -40°C to $+125^{\circ}\text{C}$)

• Operation power supply voltage range: $V_{DD} = 2.70 \text{ V}$ to 5.50 V • Low current consumption (Per circuit): $I_{DD} = 1.00 \text{ mA}$ typ.

Internal phase compensation:
 Operation temperature range:
 No external parts required
 Ta = -40°C to +125°C

• Lead-free (Sn 100%), halogen-free

AEC-Q100 qualified*1

*1. Contact our sales office for details.

■ Applications

- · Current sensing
- · Signal amplification
- Buffer
- Active filter

■ Package

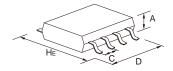
Package List

Dookono Typo	Pin	Doelrono Nomo	Pa	Pitch (mm)		
Package Type	Count	Package Name	HE	D	A (max.)	С
Lead insertion type	3	TO-92	14.5	5.2	4.2	2.5/1.27
Flat-lead type	3	SOT-89-3	4.0	4.5	1.6	1.5
	5	SOT-89-5	4.5	4.5	1.6	1.5
Gull-wing type	4	SC-82AB	2.1	2.0	1.1	1.3
	5	SC-88A	2.1	2.0	1.1	0.65
	3	SOT-23-3	2.8	2.9	1.3	1.9
	3	SOT-23-3S	2.8	2.9	1.2	1.9
	3	TSOT-23-3S	2.85	2.9	0.8	1.9
	5	SOT-23-5	2.8	2.9	1.3	0.95
	6	SOT-23-6	2.8	2.9	1.35	0.95
	6	SOT-23-6W	2.8	2.9	1.3	0.95
	8	8-Pin SOP (JEDEC)	6.0	5.02	1.75	1.27
	8	8-Pin TSSOP	6.4	3.0	1.1	0.65
	16	16-Pin TSSOP	6.4	5.1	1.1	0.65
	20	20-Pin TSSOP	6.4	6.5	1.2	0.65
	24	24-Pin SSOP	7.6	7.9	1.4	0.65
	8	TMSOP-8	4.0	2.9	0.8	0.65
	8	HTMSOP-8	4.0	2.9	0.8	0.65
	16	HTSSOP-16	6.4	5.12	1.1	0.65
	6	HSOP-6	6.0	5.02	1.75	1.91
	8	HSOP-8A	6.0	5.02	1.68	1.27
	8	HSOP-8Q	6.0	5.02	1.68	1.27
	5	TO-252-5S(A)	6.5	6.5	1.4	1.27
	9	TO-252-9S	6.5	6.5	1.4	0.65
Non-lead type	6	6-Pin HSON(A)	3.0	2.9	0.9	0.95
	4	SNT-4A	1.6	1.2	0.5	0.65
	6	SNT-6A	1.8	1.57	0.5	0.5
	6	SNT-6A(H)	1.8	1.57	0.5	0.5
	8	SNT-8A	2.46	1.97	0.5	0.5
	4	HSNT-4(0808)	0.8	0.8	0.4	0.4
	4	HSNT-4(0808)B	0.8	0.8	0.41	0.4
	4	HSNT-4(1010)	1.0	1.0	0.4	0.65
	4	HSNT-4(1010)B	1.0	1.0	0.41	0.65
	6	HSNT-6A	2.46	1.96	0.5	0.5
	6	HSNT-6(1212)	1.2	1.2	0.4	0.4
	6	HSNT-6D (HSNT-6(1618))	1.8	1.6	0.4	0.5
	6	HSNT-6(2025)	2.46	1.96	0.5	0.5
	8	HSNT-8(1616)	1.6	1.6	0.4	0.4
	8	HSNT-8(1616)B	1.6	1.6	0.41	0.4
	8	HSNT-8(2030)	3.0	2.0	0.5	0.5
	6	DFN-6(1414)A	1.4	1.4	0.6	0.5
	6	DFN-6(1518)A	1.8	1.5	0.33	0.5
	8	DFN-8(1616)A	1.6	1.6	0.6	0.4
	8	DFN-8(2020)A	2.0	2.0	0.6	0.5
		· · ·				
	8 8 8	DFN-8(2030) DFN-8(2030)A DFN-8(2030)B	3.0 3.0 3.0	2.0 2.0 2.0 2.0	0.6 0.6 0.8	0.5 0.5 0.5

Remarks 1. For more details, please refer to our website.

<u>Package List on ablic.com</u>

2. Please contact our sales representatives regarding WLP package products.



Notes

- The information herein is subject to change without notice.
- Neither reproduction, duplication nor unauthorized use of this catalog in whole or part is allowed without the prior written approval of ABLIC Inc.
- The colors of the products reproduced herein ("Products") may be different from the actual colors. Check colors on actual products before using the Products.
- Circuits and respective application methods described herein are for reference only. ABLIC Inc. shall not be liable for any damages or losses resulting from any claim by third parties that any Products or application methods described herein infringe any right intellectual property right. All intellectual property rights with respect to the Products belong exclusively to ABLIC Inc.
- ABLIC Inc. does not grant users of the Products any right or license to the Products hereunder.
- When Products include Strategic Products (or Services) stipulated in the Foreign Exchange and Trade Control Law, they shall not be exported without permission of governmental authorities.
- The Products cannot be used as part of any device or equipment which influences the human body or requires a significantly high reliability, such as physical exercise equipment, medical equipment, disaster prevention equipment, gas related equipment, vehicles, in-vehicle equipment, aviation equipment, aerospace equipment, and nuclear-related equipment.
- The products described herein are not designed to be radiation-proof.
- Although ABLIC Inc. exerts the greatest possible effort to ensure high quality and reliability, the failure or malfunction of semiconductor products may occur. The user of these products should therefore give thorough consideration to safety design, including redundancy, fire-prevention measures, and malfunction prevention, to prevent any accidents, fires, or community damage that may ensue.